

SKOPE Glass Door Inserts and Shelves

SKOPE has developed a range of high quality glass door inserts and shelves using our market leading design and manufacturing expertise. These glass door inserts and shelves are suitable for cool and freezer rooms, and offer superior performance and reliability. They are available in a range of sizes and configurations, and can be used for new installations or retrofitted into existing rooms.



Frame Features & Benefits

- Anti-condensation design with warm edge technology to eliminate condensation
- Robust integral LED lighting to maximise product presentation while minimising energy consumption
- Structurally strong extrusion design ensures safety and durability
- Quick and easy to install, minimising disruption during project build
- Reveal or rebate flashing available for tidy finish and integration with wall linings*


Door Features and Benefits

- Left or right door opening option available to suit shop layout
- Available in anodised silver or black, or powder coated
- Self-closing doors with full length handles for easy opening and closing
- Alignment adjustment to ensure doors are level
- Heavy duty gasket to withstand high usage
- Easily adjusted ratchet torsion system in the door; torsion bar can be replaced without dismantling the door

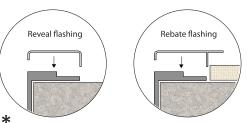


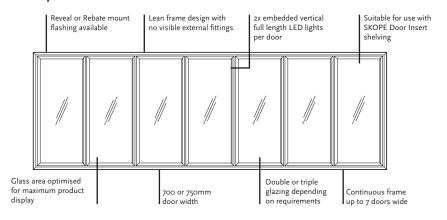
Warranty 5 year protection





Rebate flashing for integration with wall linings







Heavy duty SKOPE modular shelving system





SKOPE patented shelf clip and strip design Solid galvanised tray for long life durability

Glass Door Insert Specifications

- Cool room doors: Double glazed, Low-E Argon
- Freezer room doors: Triple glazed, heated glass
 Standard option: 700mm or 750mm Width
- Standard Option: yoonnin of yoonnin width X 1800mm Height. Maximum of 7 doors wide
 Customisable: Choose the door size and configuration
- Comes standard with anodised aluminium frame
- 5 year warranty for peace of mind protection
- Performance rating 25°C @ 60% RH climate condition

Shelving

Newly designed, high quality modular shelving system that is robust and simple to install.

Features:

- Powder coated finish on shelves, standard in white (various colour options available)
- Individual shelf load capacity of 120kg
- Corrosion resistant
- Standard post height of 1995mm including feet
- Height and angle adjustability for each shelf
- SKOPE patented shelf clip and strip design
- Floor and ceiling fixings for greater stability

Optional Extras:

- Shelf matting & dividers
- Shelf lighting
- Transparent price/ticketing strips